

School Quality Survey for Parents: Starkey Elementary School

Results and Analysis

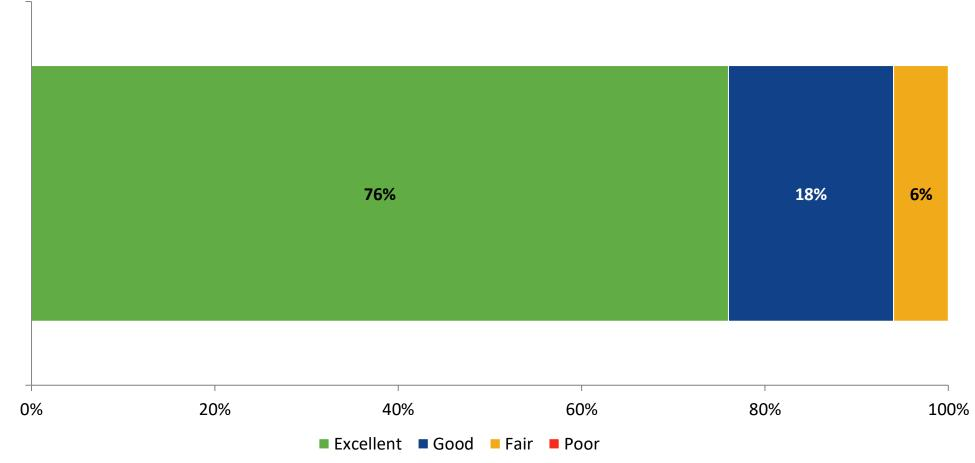
2023-2024 School Year





Overall Quality

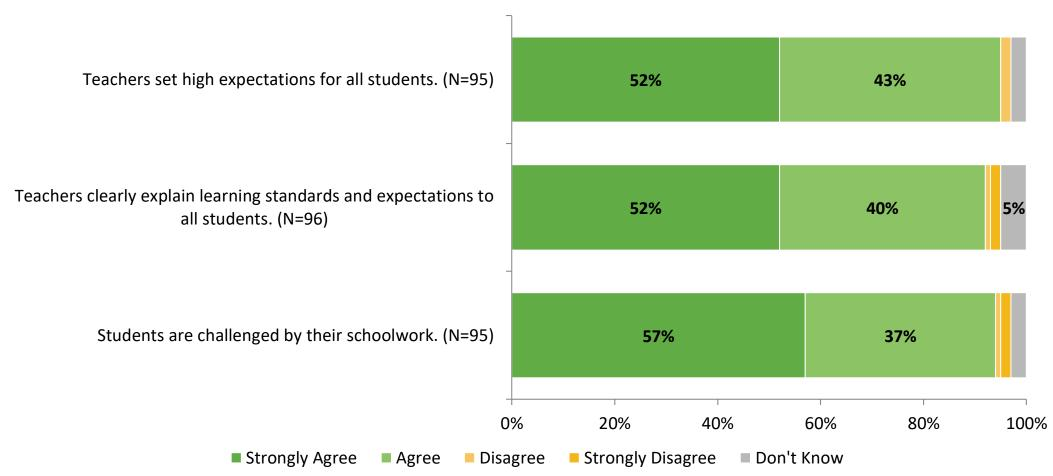
How would you rate the overall quality of the education at your child's school? (N=96)



K12 Insight 🔵

Academic Support

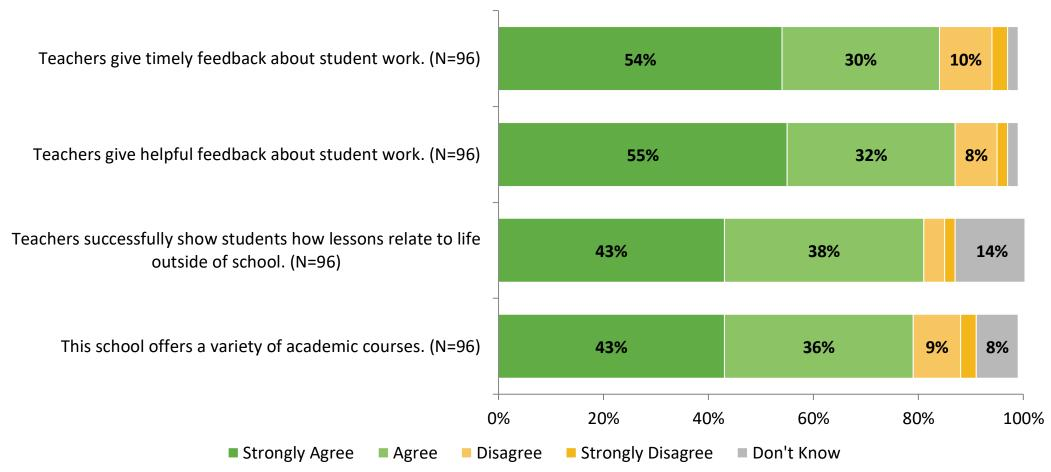
How strongly do you agree or disagree with the following statements?



K12 Insight 🔾

Academic Support (Continued)

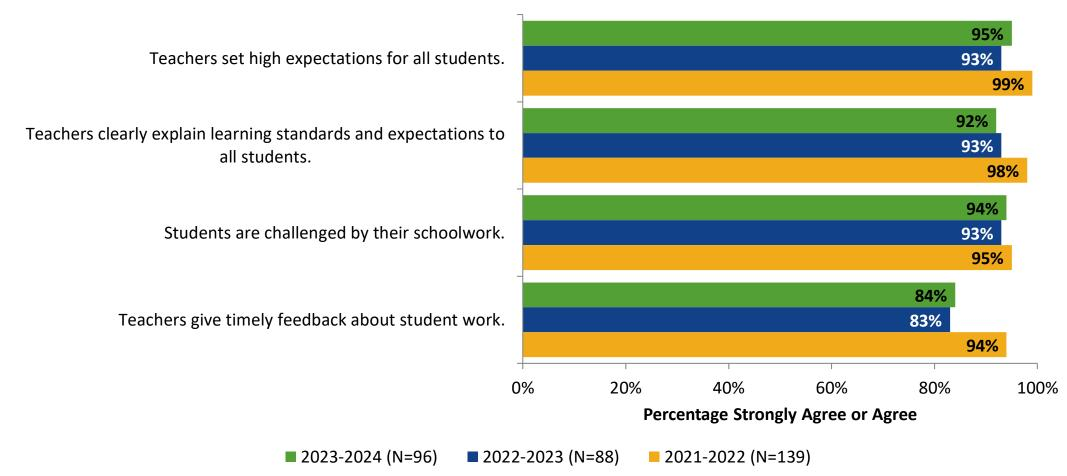
How strongly do you agree or disagree with the following statements?



K12 Insight 🔾

Academic Support: Comparison Over Time

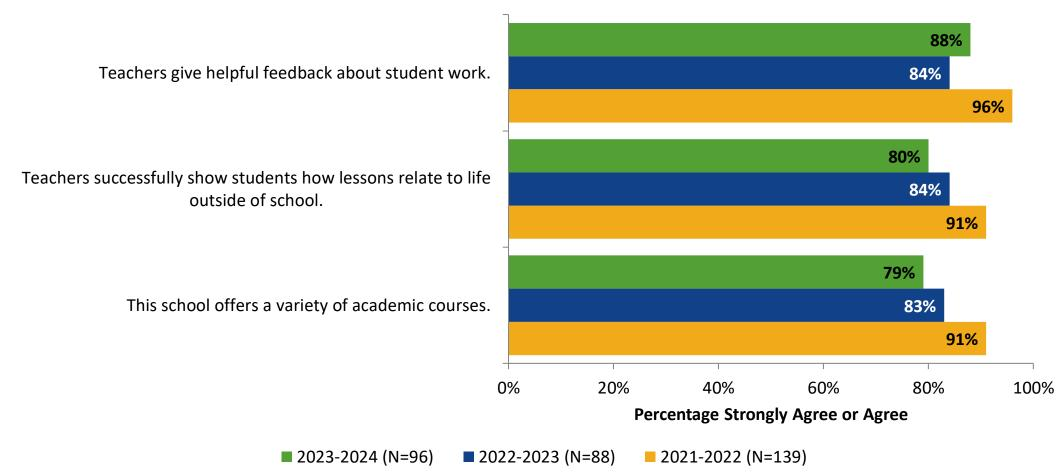
How strongly do you agree or disagree with the following statements?



Answer options: Strongly Agree, Agree, Disagree, Strongly Disagree, Don't Know

Academic Support: Comparison Over Time (Continued)

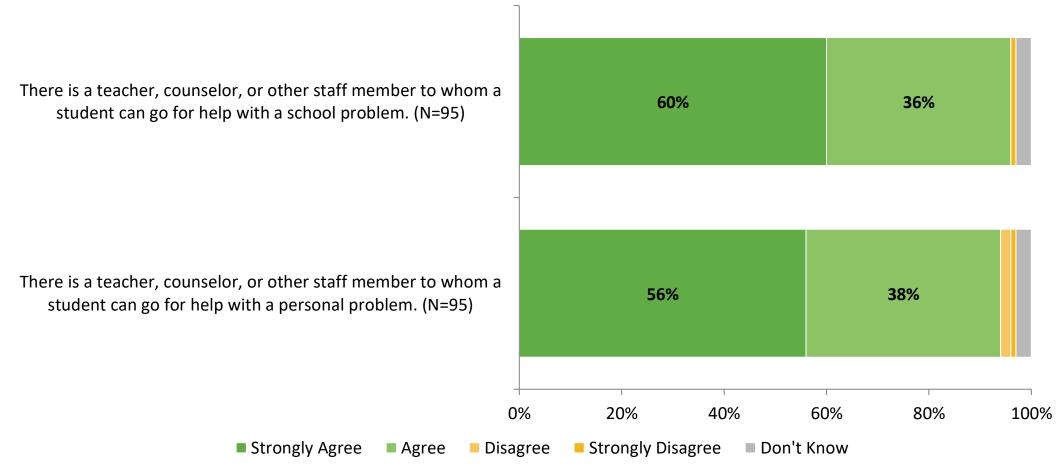
How strongly do you agree or disagree with the following statements?



Answer options: Strongly Agree, Agree, Disagree, Strongly Disagree, Don't Know

Student Support

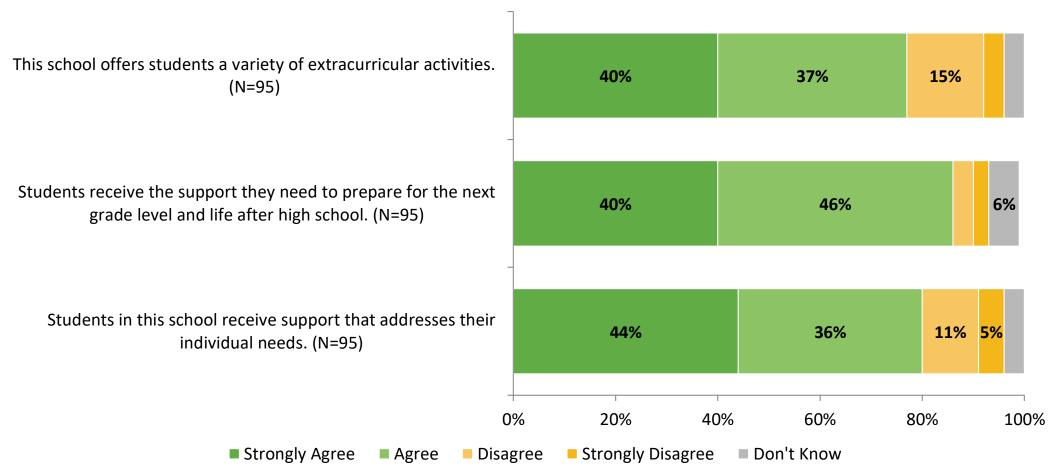
How strongly do you agree or disagree with the following statements?



K12 Insight 🔵

Student Support (Continued)

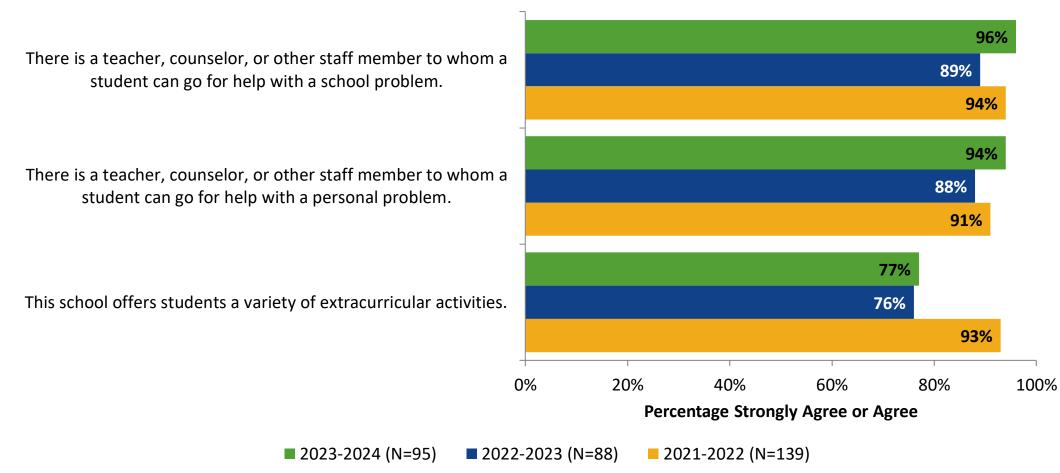
How strongly do you agree or disagree with the following statements?



K12 Insight 🔾

Student Support: Comparison Over Time

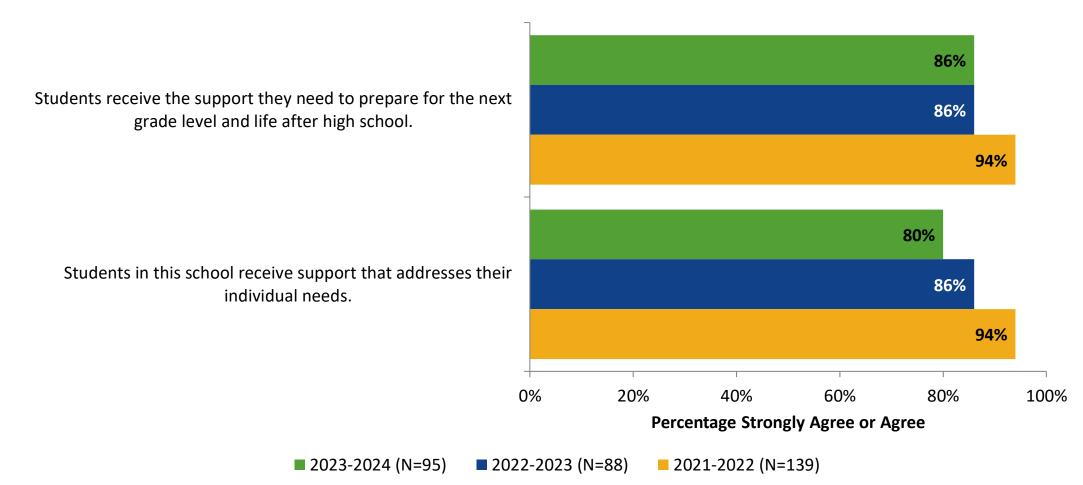
How strongly do you agree or disagree with the following statements?



Answer options: Strongly Agree, Agree, Disagree, Strongly Disagree, Don't Know

Student Support: Comparison Over Time (Continued)

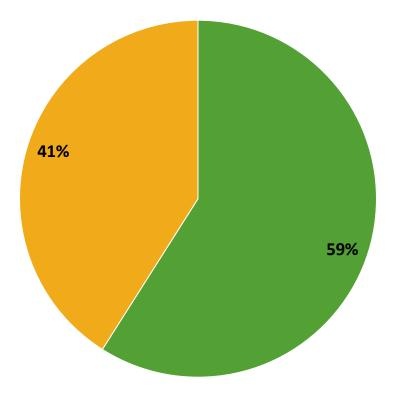
How strongly do you agree or disagree with the following statements?



Answer options: Strongly Agree, Agree, Disagree, Strongly Disagree, Don't Know

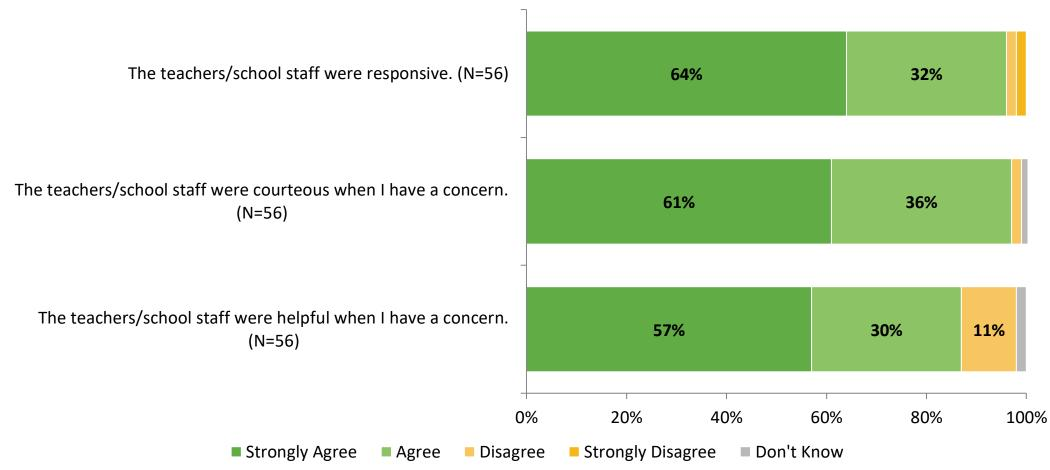
Communication with Teachers and School Staff

This past school year, have you reached out to teachers/school staff with a need or concern? (N=95)



Perceptions of Communication with Teachers and School Staff

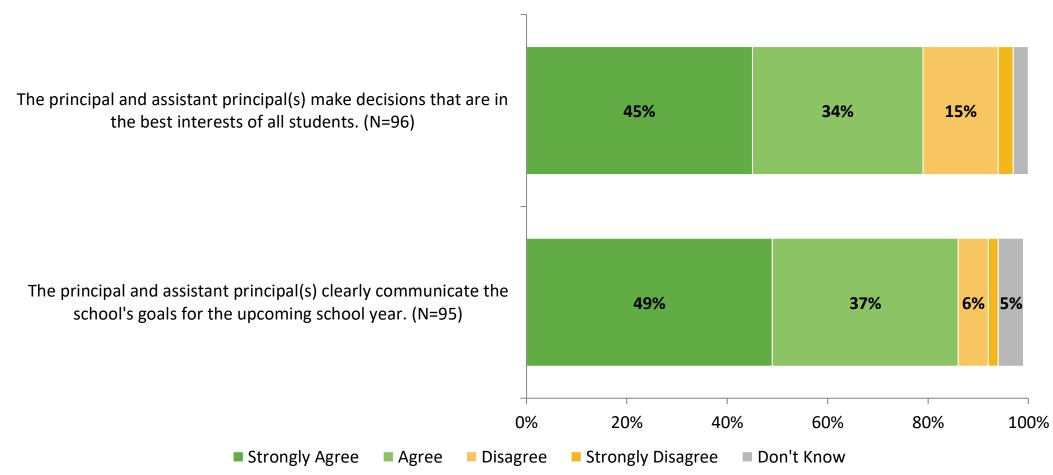
How strongly do you agree or disagree with the following statements?



Note: Only parents who reached out to teachers or school staff within the past year answered these questions.

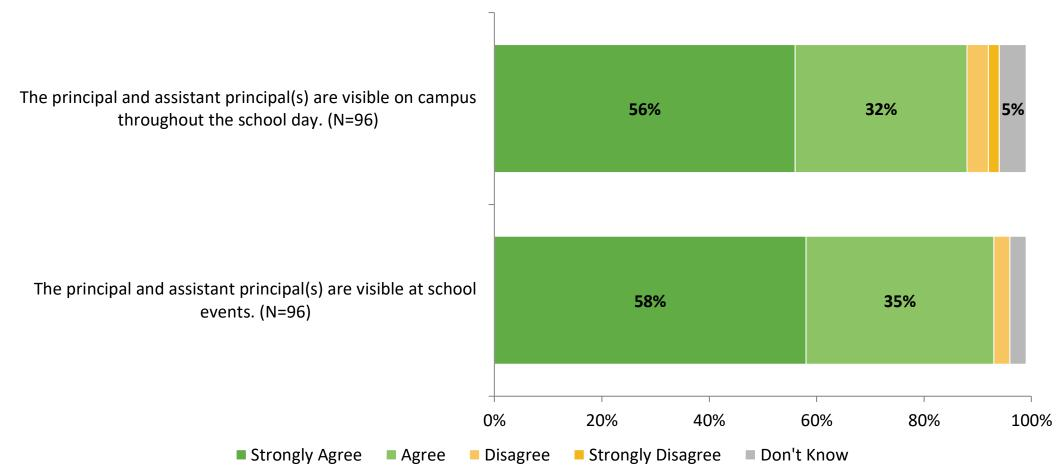
School Leadership

How strongly do you agree or disagree with the following statements?



School Leadership (Continued)

How strongly do you agree or disagree with the following statements?



School Leadership: Comparison Over Time

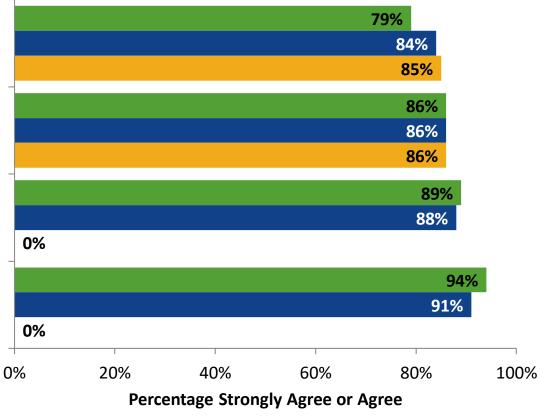
How strongly do you agree or disagree with the following statements?

The principal and assistant principal(s) make decisions that are in the best interests of all students.

The principal and assistant principal(s) clearly communicate the school's goals for the upcoming school year.

The principal and assistant principal(s) are visible on campus throughout the school day.

The principal and assistant principal(s) are visible at school events.



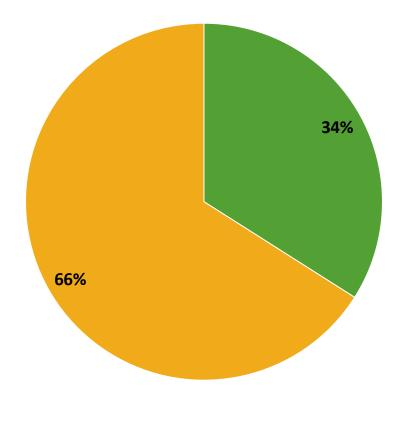
2023-2024 (N=96)

2022-2023 (N=88)

Answer options: Strongly Agree, Agree, Disagree, Strongly Disagree, Don't Know Note: 0% indicates a question was not asked during that survey administration.

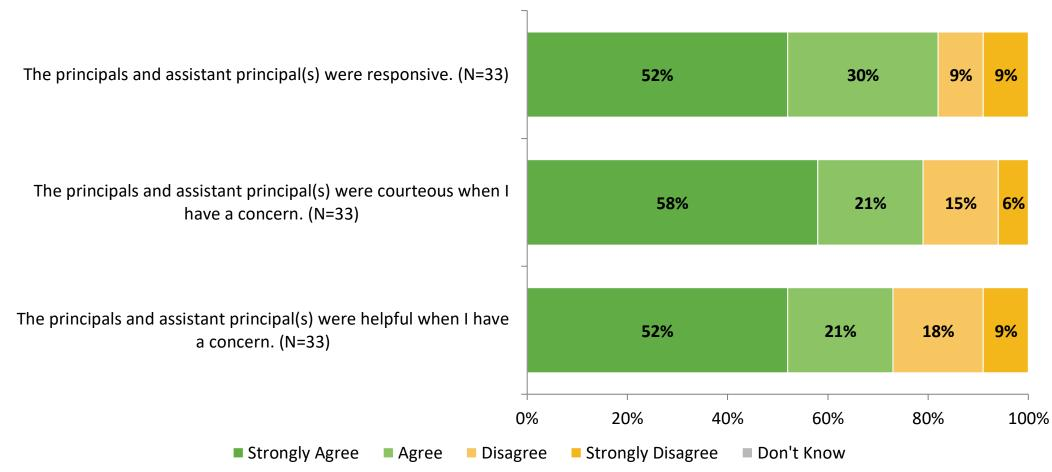
Communication with School Leadership

This past school year, have you reached out to the principal and/or assistant principal(s) with a need or concern? (N=96)



Perceptions of Communication with School Leadership

How strongly do you agree or disagree with the following statements?

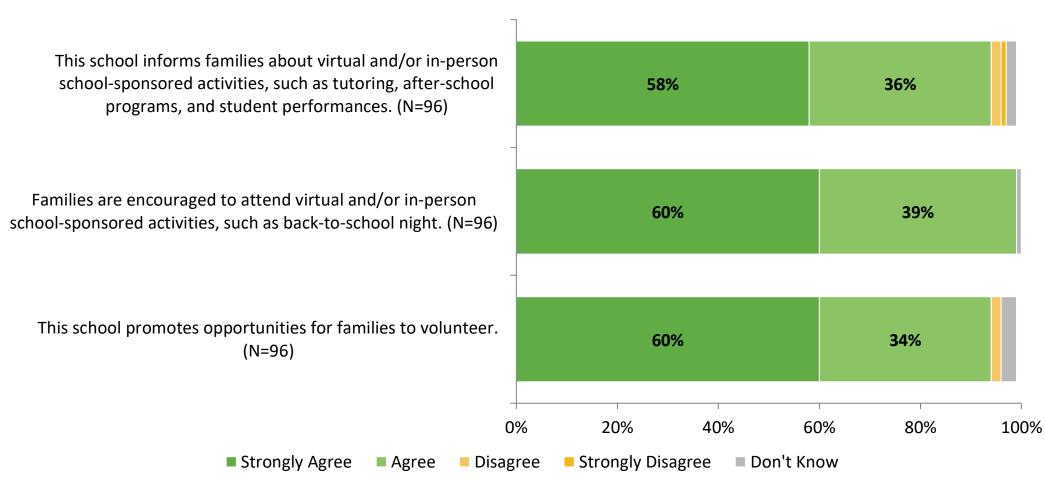


Note: Only parents who reached out to a school administrator within the past year answered these questions.

K12 Insight 🔾

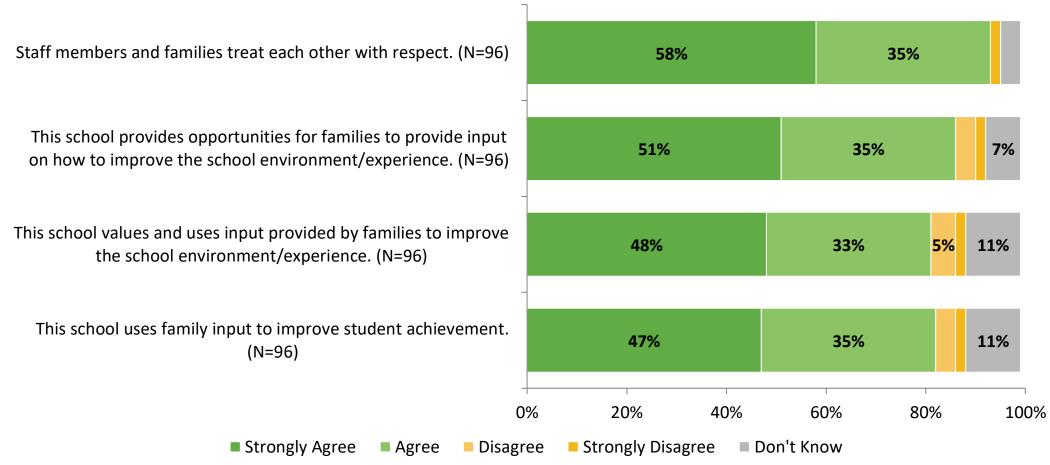
Family Involvement

How strongly do you agree or disagree with the following statements?



Family Involvement (Continued)

How strongly do you agree or disagree with the following statements?



Family Involvement: Comparison Over Time

How strongly do you agree or disagree with the following statements?

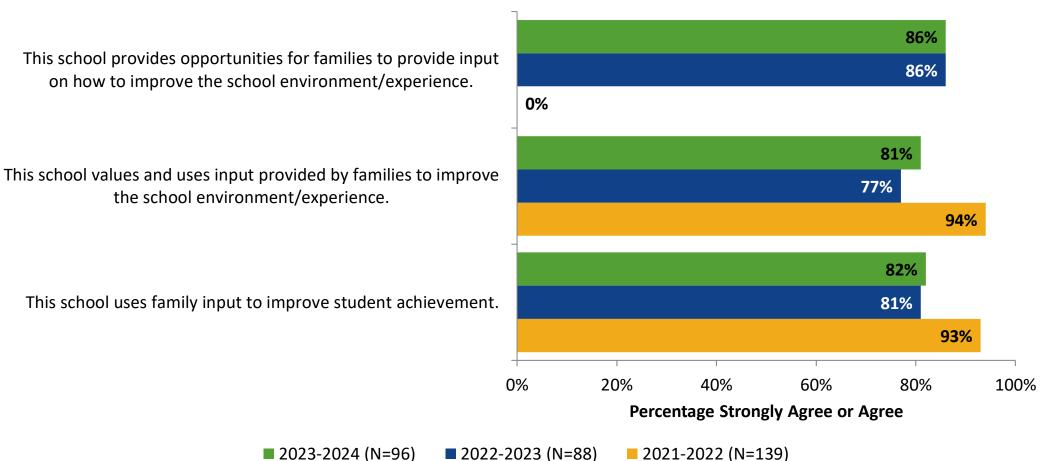
This school informs families about virtual and/or in-person 95% school-sponsored activities, such as tutoring, after-school 95% programs, and student performances. 99% 99% Families are encouraged to attend virtual and/or in-person 98% school-sponsored activities, such as back-to-school night. 99% 95% This school promotes opportunities for families to volunteer. 94% 0% 94% Staff members and families treat each other with respect. 89% 96% 20% 0% 40% 60% 80% 100% Percentage Strongly Agree or Agree

2021-2022 (N=139)

■ 2023-2024 (N=96) ■ 2022-2023 (N=88) Answer options: Strongly Agree, Agree, Disagree, Strongly Disagree, Don't Know Note: 0% indicates a question was not asked during that survey administration

Family Involvement: Comparison Over Time (Continued)

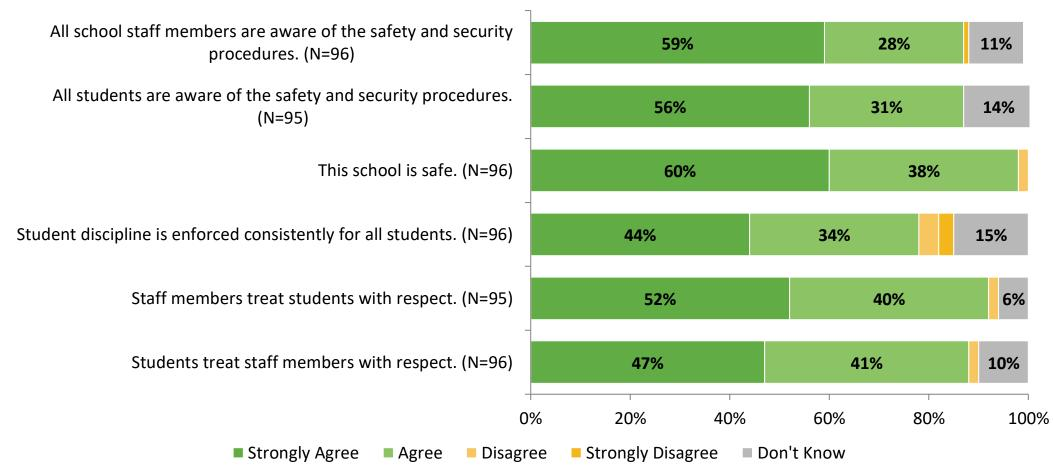
How strongly do you agree or disagree with the following statements?



Answer options: Strongly Agree, Agree, Disagree, Strongly Disagree, Don't Know Note: 0% indicates a question was not asked during that survey administration

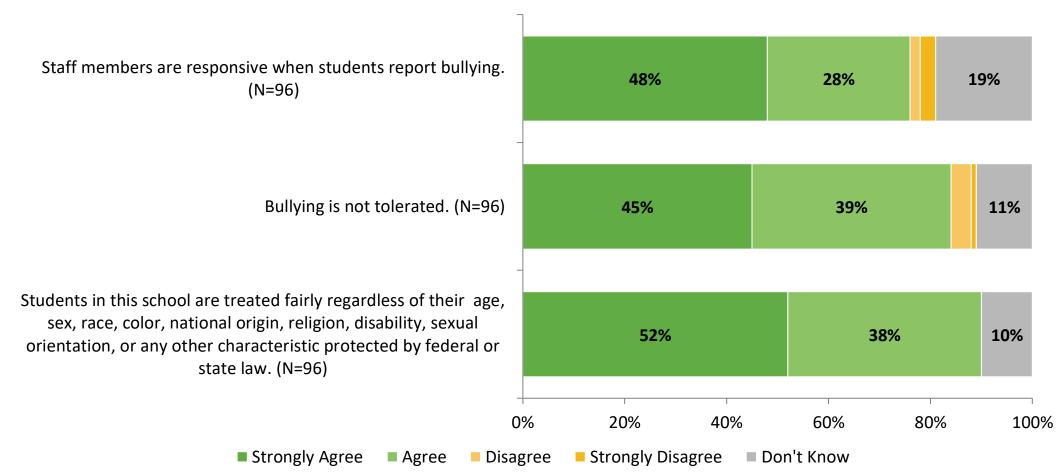
Safety and Behavior

How strongly do you agree or disagree with the following statements?



Safety and Behavior (Continued)

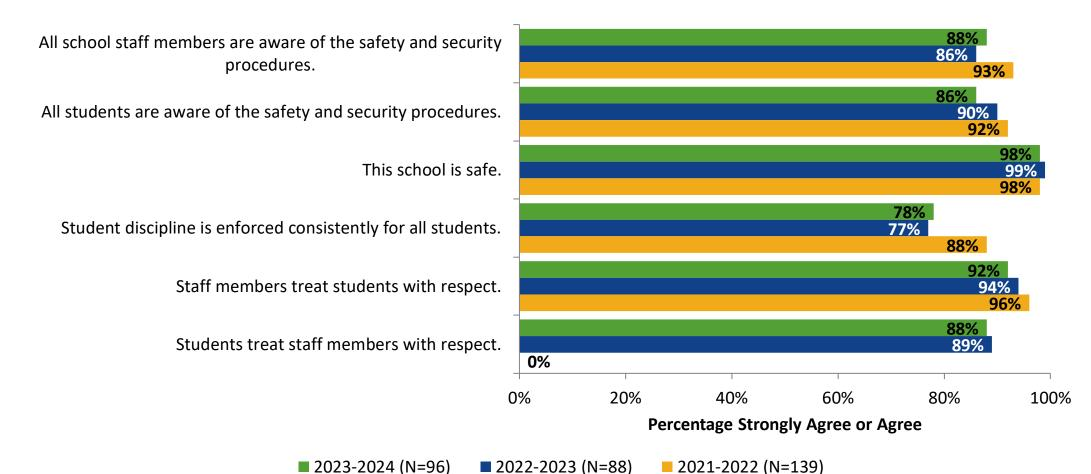
How strongly do you agree or disagree with the following statements?



K12 Insight 🔵

Safety and Behavior: Comparison Over Time

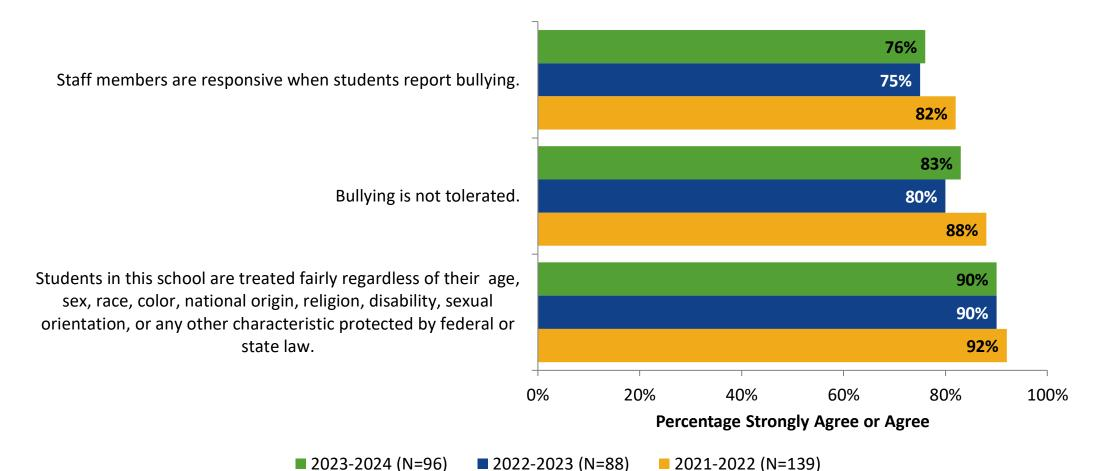
How strongly do you agree or disagree with the following statements?



Answer options: Strongly Agree, Agree, Disagree, Strongly Disagree, Don't Know Note: 0% indicates a question was not asked during that survey administration

Safety and Behavior: Comparison Over Time (Continued)

How strongly do you agree or disagree with the following statements?



Answer options: Strongly Agree, Agree, Disagree, Strongly Disagree, Don't Know Note: 0% indicates a question was not asked during that survey administration

Highest Ranking Indicators

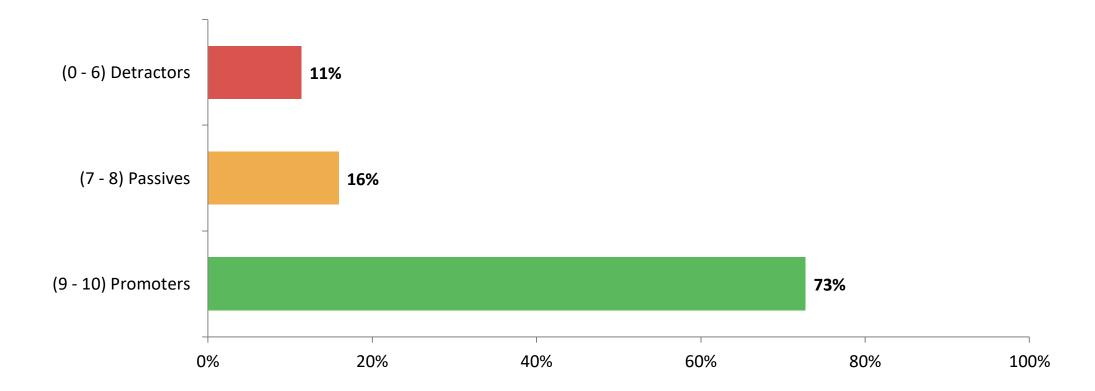
Survey Item	Percentage Strongly Agree or Agree (%)	Dimension
Families are encouraged to attend virtual and/or in-person school- sponsored activities, such as back-to-school night.	99%	Family Involvement
This school is safe.	98%	Safety and Behavior
There is a teacher, counselor, or other staff member to whom a student can go for help with a school problem.	96%	Student Support
Teachers set high expectations for all students.	95%	Academic Support
This school informs families about virtual and/or in-person school- sponsored activities, such as tutoring, after-school programs, and student performances.	95%	Family Involvement

Lowest Ranking Indicators

Survey Item	Percentage Strongly Disagree or Disagree (%)	Dimension
This school offers students a variety of extracurricular activities.	19%	Student Support
The principal and assistant principal(s) make decisions that are in the best interests of all students.	18%	School Leadership
Students in this school receive support that addresses their individual needs.	16%	Student Support
Teachers give timely feedback about student work.	14%	Academic Support
This school offers a variety of academic courses.	13%	Academic Support

School-level Net Promoter Score

If you had a family member or friend moving to the area, how likely are you to recommend they send their child to your child's school? (N=88)

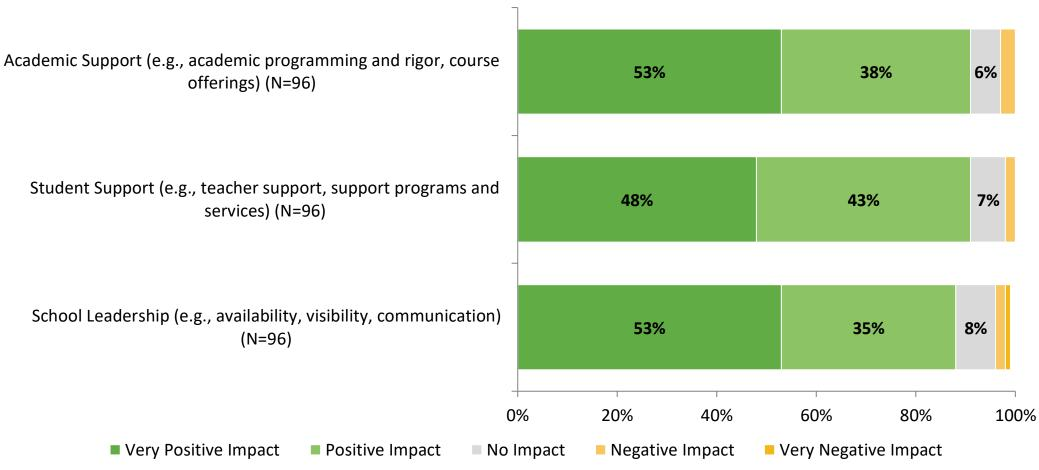


Note: The Net Promoter Score (NPS) serves as a proxy for public confidence in the district and can potentially be connected to district growth. It is calculated by subtracting the percentage of detractors from promoters which gives a value between -100 to 100. A positive score means there are more people promoting the district than detracting from it. Passives represent individuals who do not have an unequivocal opinion about their school or district. The Net Promoter Score has been rounded to a whole number.

K12 Insight 🔾

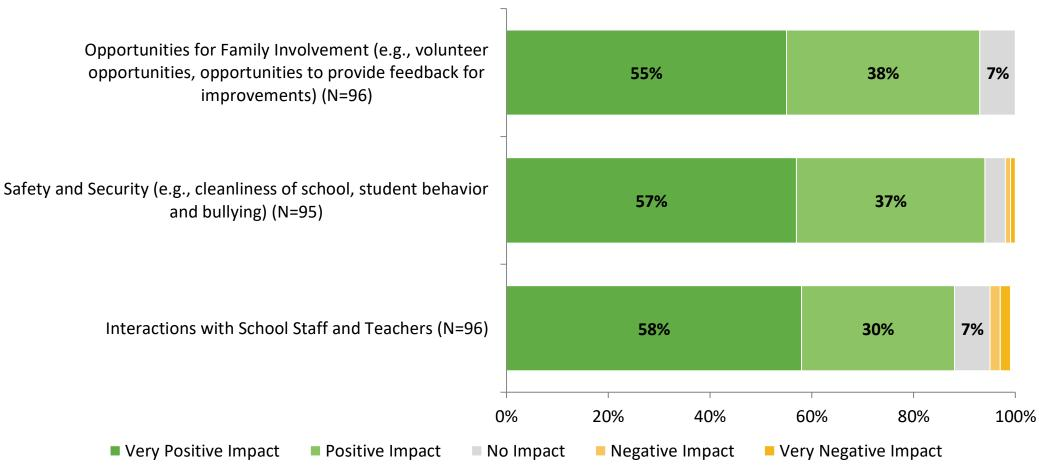
Factors Driving School NPS

How do the following areas impact your rating of your child's school?



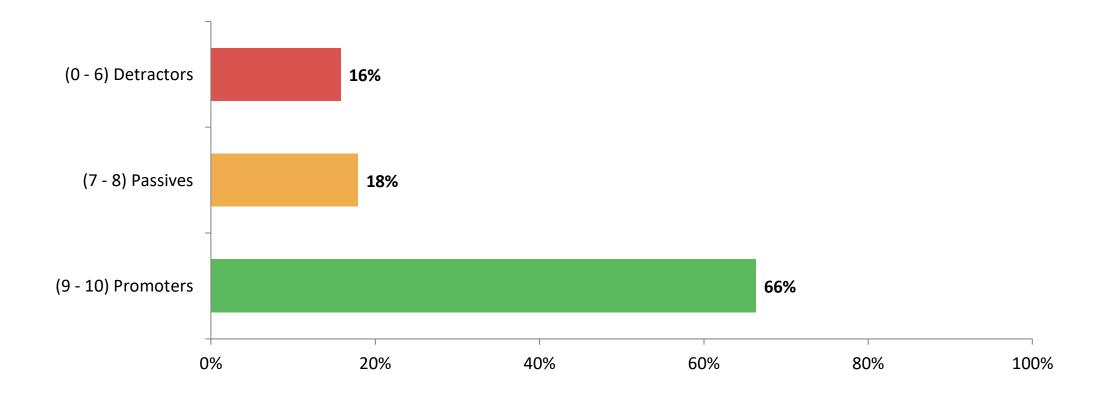
Factors Driving School NPS (Continued)

How do the following areas impact your rating of your child's school?



District-level Net Promoter Score

If you had a family member or friend moving to the area, how likely are you to recommend Pinellas County Schools? (N=95)

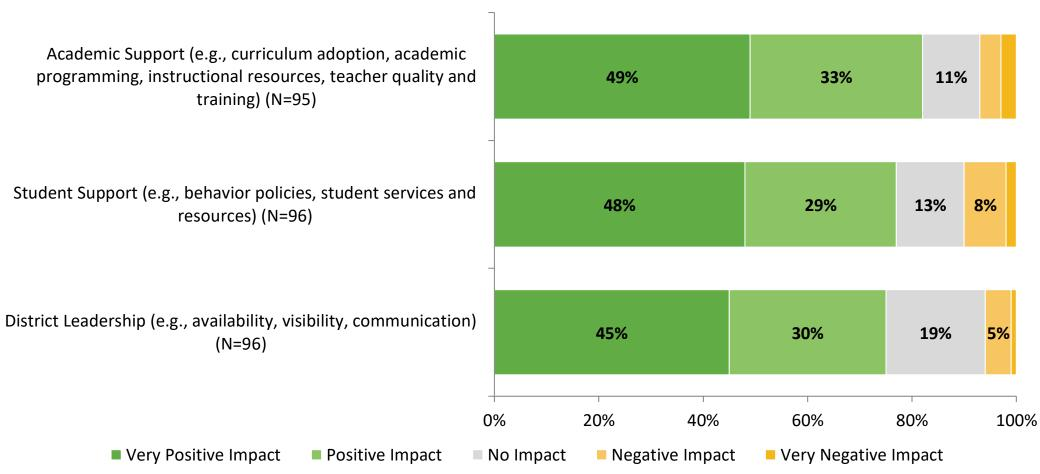


Note: The Net Promoter Score (NPS) serves as a proxy for public confidence in the district and can potentially be connected to district growth. It is calculated by subtracting the percentage of detractors from promoters which gives a value between -100 to 100. A positive score means there are more people promoting the district than detracting from it. Passives represent individuals who do not have an unequivocal opinion about their school or district. The Net Promoter Score has been rounded to a whole number.

K12 Insight 🔾

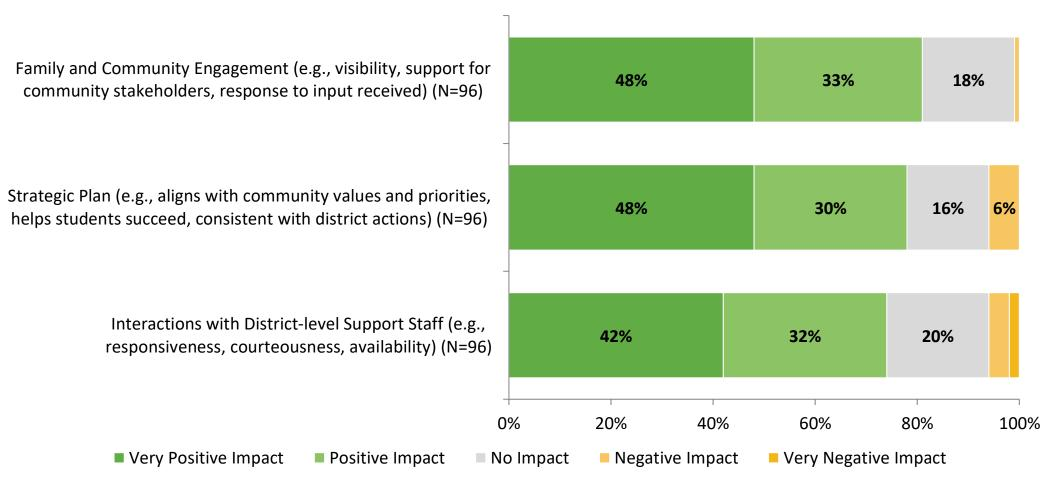
Factors Driving District NPS

How do the following areas impact your rating of Pinellas County Schools?



Factors Driving District NPS (Continued)

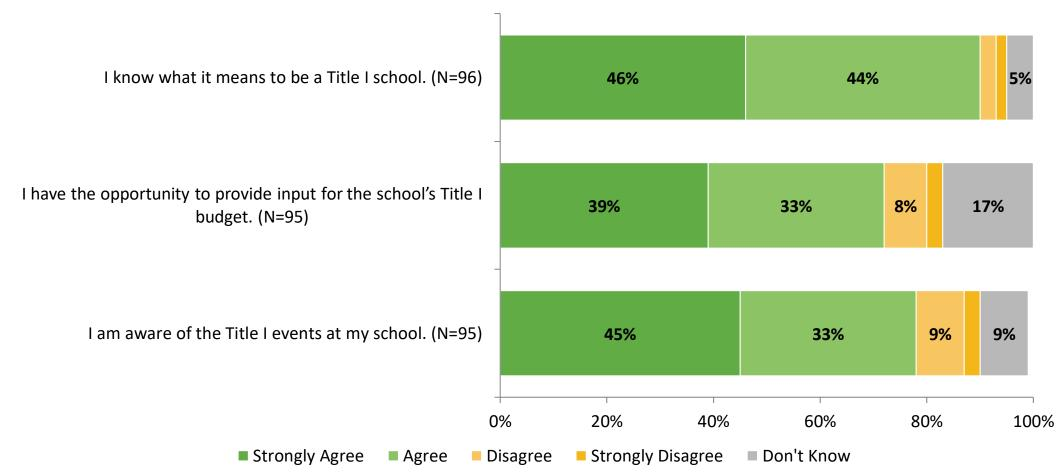
How do the following areas impact your rating of Pinellas County Schools?



K12 Insight 🔵

Implementation of Title I

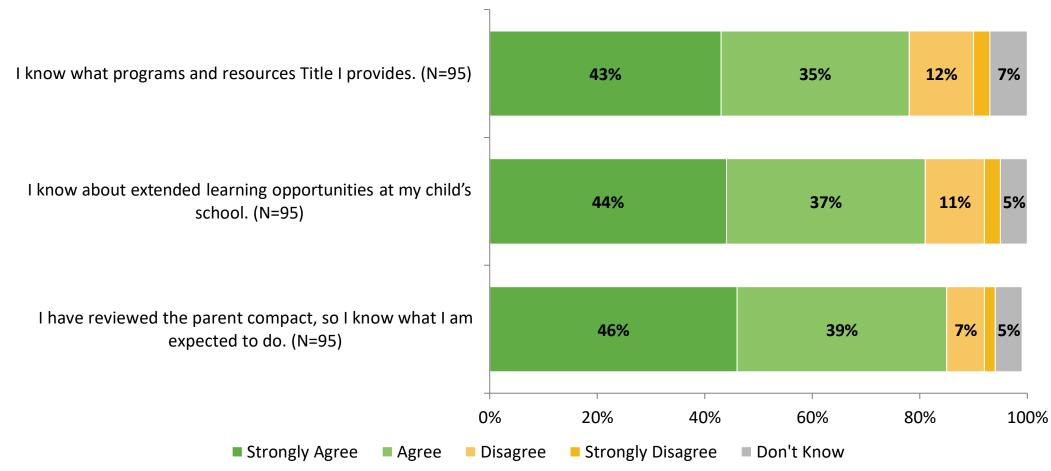
How strongly do you agree or disagree with the following statements?



Note: Only parents of students attending Title 1 schools answered these questions.

Implementation of Title I (Continued)

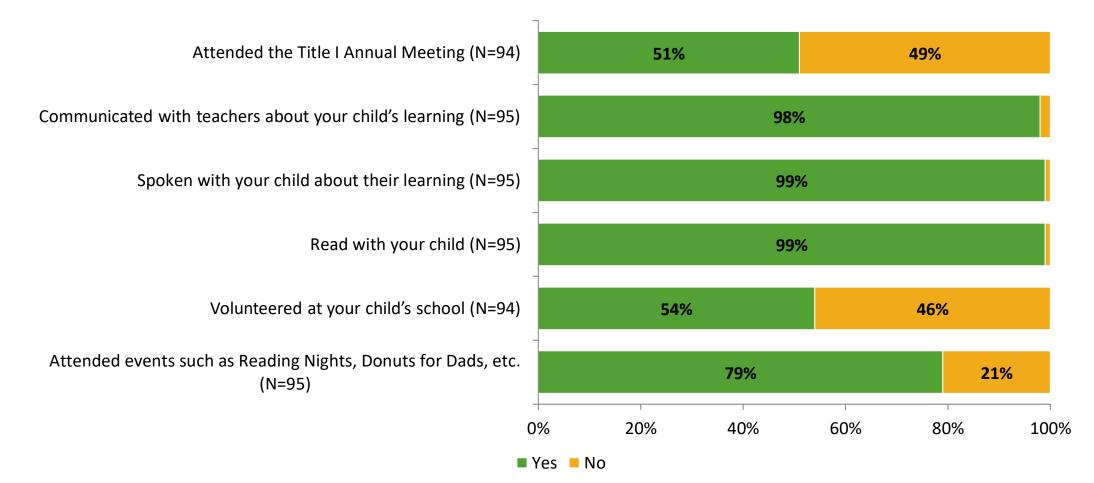
How strongly do you agree or disagree with the following statements?



Note: Only parents of students attending Title 1 schools answered these questions.

Involvement at Title I Schools

During this school year, have you...

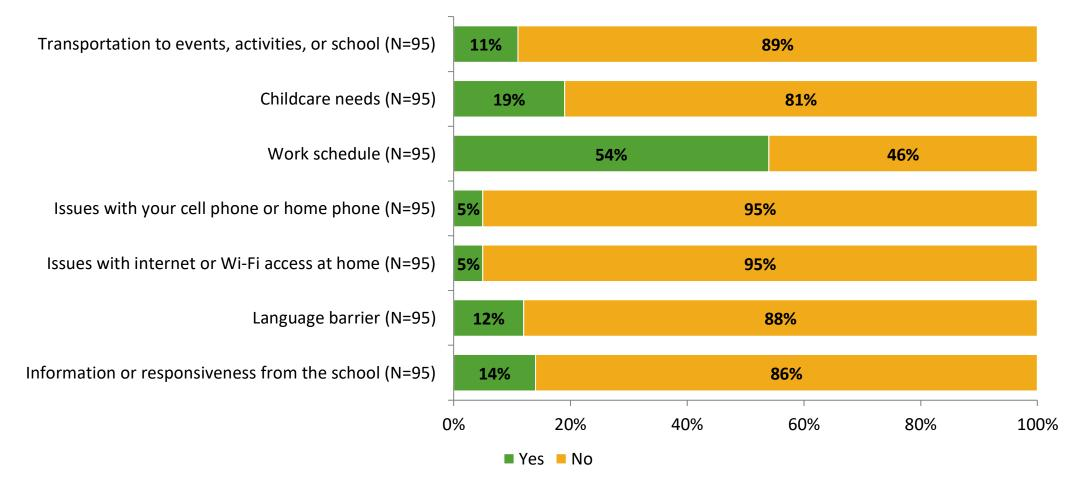


Note: Only parents of students attending Title 1 schools answered these questions.

K12 Insight 🜔

Barriers to Involvement at Title I Schools

Have any of the following prevented you from being more involved at your child's school?



Note: Only parents of students attending Title 1 schools answered these questions.

K12 Insight 🜔



703.542.9601 | www.k12insight.com

